# Medium capacity telehandlers


Regulatory area: AU

**TF35.7** 















# **Comfort: The best workplace**



### **Exclusive comfort**

An unprecedented design guarantees maximum functionality and comfort; grouping the information provided to the driver and the controls of the various systems and devices for optimal ergonomics. The reverse shuttle on the steering wheel is also present on the joystick.

### Cab entry

To ensure simple and easy access to the cab, the door of Merlo telehandlers can be opened by up to 180°. In addition, the inside of the door is equipped with a large handrail to help the operator when getting inside and outside of the cab.

### **Air-conditioning**

Developed according to automotive standards, cutting the warm-up and cool-down times in half compared to a conventional air conditioning system. The inlet vent is placed on the side of the cab, away from potential sources of dust and dirt, while inside there are 8 yents

# **Efficiency: Simpler and smarter**



### **Transmission**

In order to ensure a reduction in consumption and operating costs, Merlo telescopic handlers boast full electronic management of the transmission and engine, in order to minimise RPM and, consequently, fuel demand.

### **Steering Modes**

The axles ensure the maximum steering angle to perform manoeuvres in tight spaces. Additionally, the operator can manage the steering of the machine with three different options according to the specific needs of the job.

### Visibility

Merlo's improved visibility increases range of movement and safety for operators.

## Performance: Everything at your fingertips



### **Transmission**

The Merlo telehandlers have excellent braking capacity when the accelerator pedal is released, guaranteeing high torque to the wheels during material handling and transfers, as well as millimetric precision of movements when positioning the load.

### **Engines**

All models feature a combustion engine in an original Merlo mounting layout, developed by Merlo with the invention of the panoramic visibility models, ensuring maximum accessibility to components in case of programmed and/or extraordinary maintenance.

### **Axles**

The exclusively designed axles are manufactured and developed in-house by Merlo, and can be equipped with differential lock to ensure traction on any terrain, regardless of how unstable.

# Safety: Not just feelings



# Active safety

In order to remain fully compliant with regulations in frontal tipping prevention, Merlo handlers are equipped with features developed specifically to keep the operator safe from frontal tipping, without sacrificing performance, particularly of boom speed and lifting capacity.

### Aerial work platform

The Merlo telehandlers can be configured with aerial work platform. This solution, complying with EN280 standard, assures an increased level of active and passive safety during work at heights, and enhances machine versatility.

### Certified cab

All Merlo telehandlers have a metal structure above the glass roof on the outside of the cab to comply fully with FOPS Level II standard, the most stringent certification level in protecting the operator from falling objects.



1 - 180° OPENING	A door that made history! Merlo is the only manufacturer to offer a door with 180° split opening. Standard on the entire range.
2 - EPD ECO POWER DRIVE	Maximum savings and efficiency! The Merlo-patented EPD system electronically controls engine and transmission. It manages engine speed, hydrostatic pump flow rate, and hydrostatic drive displacement, maximising efficiency and reducing RPM, saving up to 18% in fuel consumption.
3 - IMPLEMENT RECOGNITION	Every implement has its own features. Thanks to the automatic implement recognition system, the ASCS adapts load chart and safety limits to guarantee maximum performance in total safety at all times. Standard on the entire range.



















PERFORMANCE AND FEATURES	TF35.7-115EE
Performance	
Unladen weight (kg)	6700
Maximum load capacity (kg)	3500
Lift height (m)	6.5
Maximum reach (ft)	3.5
Lift height at max. load capacity (ft)	6.5
Reach at max. load capacity (ft)	1.3
Load capacity at max. lift height (lb)	3000
Load capacity at max. reach (lb)	1300
Boom side-shift (mm)	
Frame levelling (%)	-
Boom section	2
Powertrain -	D 1 T000 C
Engine	Deutz TCD3.6
Range/Cylinders	3600/4
Engine power (kW/HP)	85/115
Anti-pollution technology	Tier 3
Reversible Fan	•
Maximum speed (mph)	40
Fuel tank capacity (gal)	85
AdBlue tank capacity (gal)	
Hydrostatic transmission	•
EPD	PLUS
Elctronic joystick	•
Axles	Axial
Reducers	Epicyclic
Brakes	Dry disc
Automatic parking brake	•
Hydraulic	
Hydraulic pump	LS+FS
Delivery / pressure (bar-l/min)	125-210
Hydraulic oil tank capacity (gal)	85
Auxiliary hydraulic service on boom	
Rear service line	O
Cab	Gradual Control
Cab finishing	Standard
ASCS	Premium
FOPS II Cab	•
ROPS Cab	
Controls	Electronic joystick
Tilting cab	Pour annuare
Reverse shuttle	Dual reverse
Configuration	
Hydropneumatic Suspension CS Merlo	<b>-</b>
Hydroppoumatic Suspension BSS Merlo	<u>O</u>
Hydropneumatic Suspension EAS Merlo	_
Work lights on cab	0
Sun-shade in the cab	
Tac-lock	
Pre-arrangement for aerial work platform	
Two floating forks	
Pedal Inching-Control	
Permanent four-wheel drive	
All wheel steering	
Three steering way	
Standard tyres	400/70-24
OPT tyres	460/70-24
Hydraulically controlled stabilizers	_
Turret rotation	_
Tractor type approval	-
Pneumatic brakes (ton)	O
Hydraulic brakes (ton)	0
PTO	-
3-point rear linkage	

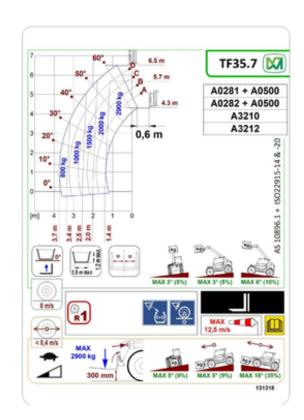
# **Dimensions**

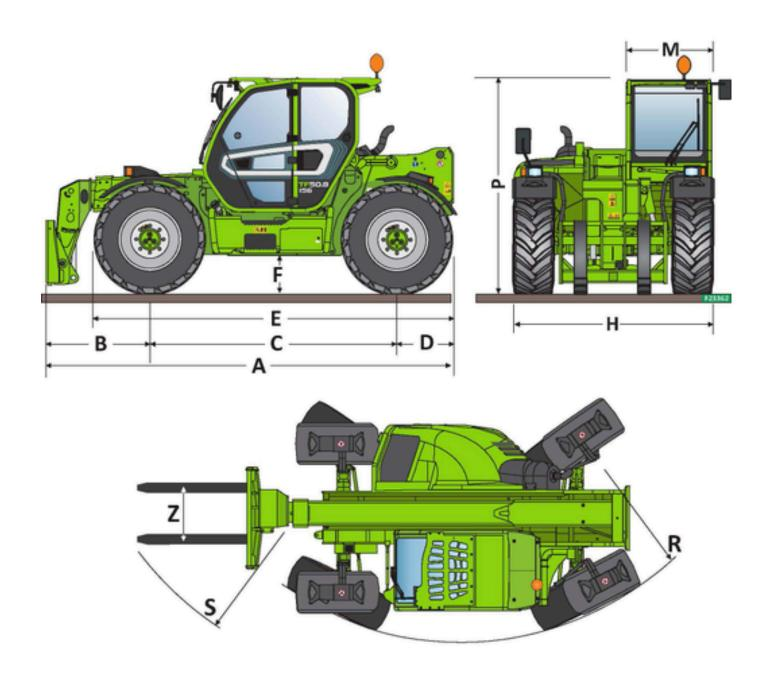


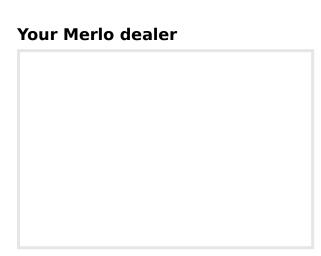
	TF35.7-115EE
A - Lenght	4310
C - Wheelbase	2740
F - Ground clearence	380
H - Width	2250
M - Cabin width	1010
P - Height	2240
R - Turning radius at wheels	4095
S - Turning radius at forks	4740

# **Technical Details**









# **MERLO S.P.A.**

Via Nazionale, 9 12010 S. Defendente di Cervasca, (Cuneo) Italia Tel. +39 0171 614111

info@merlo.com www.merlo.com

